Quick Start Guide

USB 2.0 OTG Cable with 2-in-1 Connector

USB A (Male) + Micro-USB B (Male) to Micro-USB B (Male)

Model: U050-07N-OTG

USB A (Male) + Micro-USB B (Male) to USB A (Female)

Model: U052-06N-OTG-AM

Features

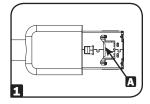
- USB 2.0 charging and data transfer rates up to 480 Mbps
- Supports On-the-Go (OTG) devices
- Plug-and-Play; No drivers or software required

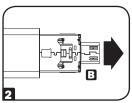
Using the 2-in-1 Connector

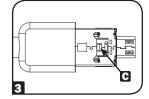
To extend the Micro-USB connector:

- Place a thumbnail or fingernail in the white slit
 located on the bottom of the USB A connector. Slide the connector forward.
- 2 Using your fingers, pull the Micro-USB connector out **B**.
 - **Note:** You can alternately use a fingernail in the second slit to further extend the Micro-USB connector.
- the Micro-USB connector into place.

3 The white button **C** will lock







PROTECT YOUR INVESTMENT!

Register your product for quicker service and ultimate peace of mind.

You could also win an ISOBAR6ULTRA surge protector—a \$50 value!

www.tripplite.com/warranty





1111 W. 35th Street, Chicago, IL 60609 USA • www.tripplite.com/support

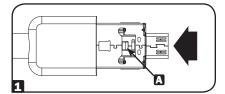
Copyright © 2015 Tripp Lite. All rights reserved.

15-05-137-933443.indd 1 5/13/2015 12:30:33 PM

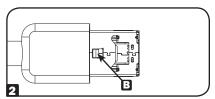
Using the 2-in-1 Connector

To retract the Micro-USB connector:

1 Place a thumbnail or fingernail on the white button **A** and push the Micro-USB connector inward.



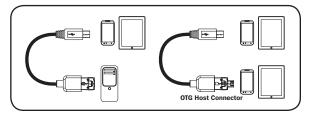
When fully retracted, the white button I will lock the Micro-USB connector into the USB A connector.



Connecting Devices

U050-07N-OTG

 The 2-in-1 Micro-B male connector plugs into an OTG compliant phone or tablet and the standard Micro-B male connector can plug into an OTG compliant or non-OTG compliant phone or tablet. The phone or tablet using the 2-in-1 Micro-B connector will

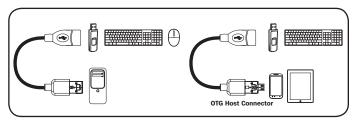


act as the host device, allowing it to access the other phone/tablet's files, as well as provide power to that other device

When using the 2-in-1 USB A male connector, the cable acts as a standard Micro-B to A cable.
Connecting the non-OTG Micro-B male connector to a device (OTG compliant or not) and
the USB A male connector into a computer's USB port will allow the computer to access the
connected device's files, enable syncing, and provide the phone or tablet with power.

U052-06N-OTG-AM

 2-in-1 Micro-B male connector plugs into an OTG compliant phone or tablet and the USB A female port can connect to any peripheral (keyboard, mouse, etc.) for use with an OTG device.



 When using the 2-in-1 USB A male connector, the cable acts as a standard extension cable for a computer.



1111 W. 35th Street, Chicago, IL 60609 USA • www.tripplite.com/support

15-05-137 93-3443_RevB

15-05-137-933443.indd 2 5/13/2015 12:30:34 PM