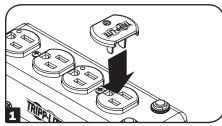
## **Instruction Sheet**

## **HGOUTLETCVR**

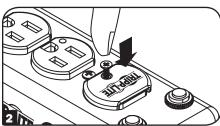
## Installation/Removal

This cover is intended for use with HG power strips to prevent the connection of unauthorized devices.

Insert the cover into the outlet you wish to block.

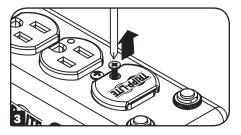


Using finger pressure, push the nylon screw into the hole in the ground opening. This will lock the cover into place.



3 To remove the cover, use a Phillips screwdriver to remove the nylon screw and then pull the cover out of the outlet.

Save the cover and screw as it is designed for repeated use.



Tripp Lite has a policy of continuous improvement. Product specifications are subject to change without notice.



1111 W. 35th Street, Chicago, IL 60609 USA • www.tripplite.com/support

Copyright © 2012 Tripp Lite. All rights reserved.

12-406 • 93-323F